



Product Catalog for Mirror and Camera Monitor Systems



# Editorial

Dear Readers,

We are delighted to present to you our new product catalog for mirror and camera monitor system for buses.

As a supplier of robust and high-quality indirect vision systems, we offer standard solutions as well as vehicle-specific adaptations and customized configurations based on your own designs.

Our standardized concepts and related modules enable us to provide optimized mirror and/ or camera monitor systems for any type of vehicle.

We would be honored to partner with you in developing flexible and cost effective

value-added solutions, and are looking forward to your inquiry.

This catalog is designed to provide you with useful information on the subject of indirect vision and to give you a comprehensive idea of Mekra Lang's standard portfolio. As a next step, we would be happy to talk with you about your specific needs in this area and to offer you highly customized systems perfectly tailored to your requirements.

You will find that this catalog contains numerous innovations. These innovations are based on our long-standing expertise and commitment to the development of pragmatic solutions in the field of indirect vision.


You will notice that our reliable products do not only provide considerable added value but also fundamental benefits for your daily operations.

We look forward to being by your side as you meet your present and future challenges.

With kind regards



Your Account Managers and Assistants in the Bus and Motorhome Division





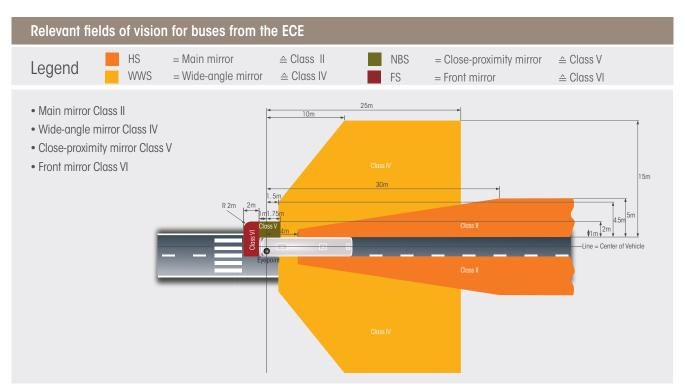


Vehicle Classes and Fields of Vision		
European Regulations and Directives for Buses	10	

# **Directives**

Vehicle Classes and Fields of Vision

	Vahiala	Interior mirror	Exterior mirror				
ı	Vehicle Class	Class I interior mirror	Class II main mirror (large)	Class III main mirror (small)			
	M1 up to 8 persons	Compulsory Unless in the field of vision required according to para. 15.2.4.1, the vehicle is equipped with something other than safety glazing material.	Optional	Compulsory  1 on the driver's side and  1 on the passenger's side  Alternatively, class II mirrors may be installed.			
	M2 > 8 persons up to 5 tons	Optional (No field-of-vision requirements)	Compulsory 1 on the driver's side and 1 on the passenger's side	Not permitted			
	M <sub>3</sub> > 8 persons > 5 tons	Optional (No field-of-vision requirements)	Compulsory 1 on the driver's side and 1 on the passenger's side	Not permitted			



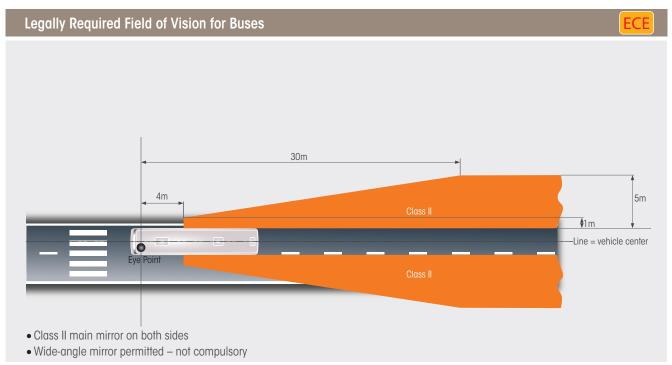
The statutory fields of view represent minimum requirements. The MEKRA fields of vision shown in ideal-typical representation may vary depending on vehicle size, shape, and mounting location. They do, however, always meet the legal minimum requirements.

Class IV wide-angle mirror	Class V close-proximity mirror	Class VI front mirror
Optional 1 on the driver's side and/ or 1 on the passenger's side	Optional  1 on the driver's side and  1 on the passenger's side (must both be installed at least 2 m above the ground)	<b>Optional</b> (must be installed at least 2 m above the ground)
Optional 1 on the driver's side and/ or 1 on the passenger's side	Optional  1 on the driver's side and  1 on the passenger's side (must both be installed at least 2 m above the ground)	Optional (must be installed at least 2 m above the ground)
Optional 1 on the driver's side and/ or 1 on the passenger's side	Optional  1 on the driver's side and  1 on the passenger's side (must both be installed at least 2 m above the ground)	<b>Optional</b> (must be installed at least 2 m above the ground)

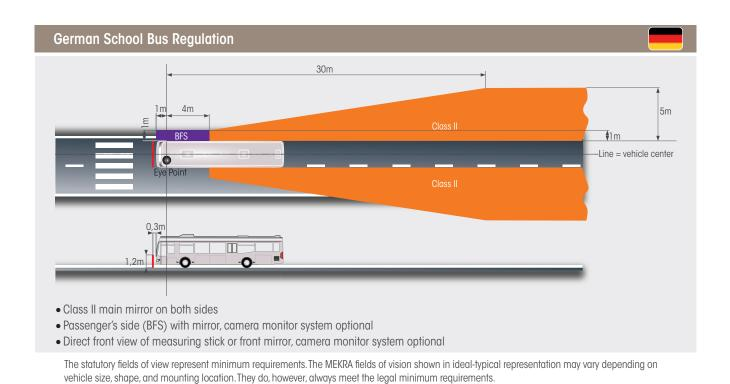
European dire	European directive overview with designations							
UN ECE R 10	Electromagnetic compatibility (EMC)							
UN ECE R 107	General design for buses and coaches of classes M2 and M3							
UN ECE R 118	Burning behavior of interior material							
UN ECE R 151	Toter Winkel Assistent zur Erkennung von gefährdeten Personen (Fußgänger, Fahrradfahrer)							

# **Directives**

European Regulations and Directives for Buses



The statutory fields of view represent minimum requirements. The MEKRA fields of vision shown in ideal-typical representation may vary depending on vehicle size, shape, and mounting location. They do, however, always meet the legal minimum requirements.



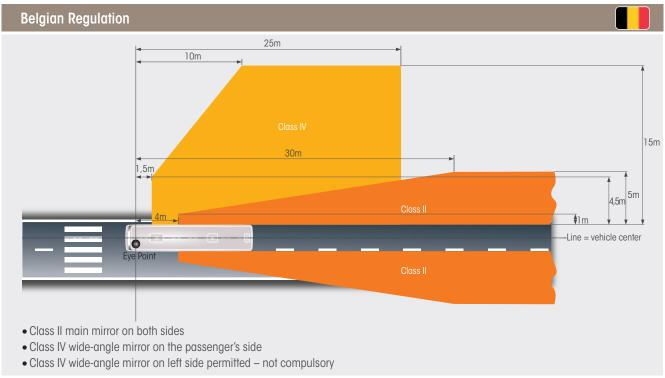
FS

= Front mirror

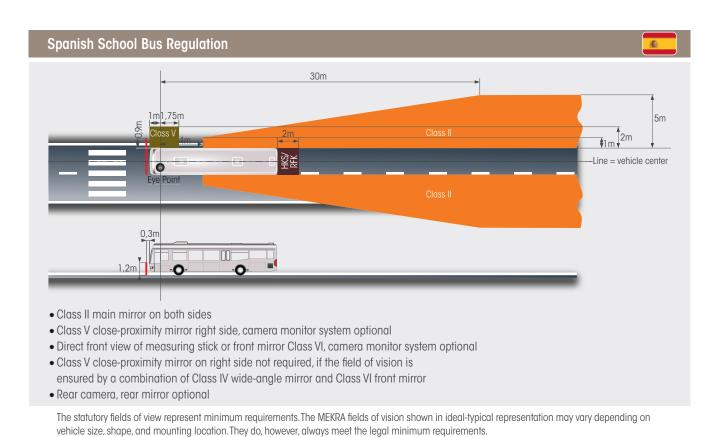
WWS

= Wide-angle mirror

Legend




The statutory fields of view represent minimum requirements. The MEKRA fields of vision shown in ideal-typical representation may vary depending on vehicle size, shape, and mounting location. They do, however, always meet the legal minimum requirements.



HKS/RFK = Rear mirror / rear-view camera

Measuring stick front view









- Modular system
- Variable mounting lengths and angles
- · Manual or power folding mirrors
- Manually or electrically adjustable mirror glasses, heated
- Optional configuration with wide-angle or front crossview mirror
- Paintable plastic (ABS) trim options with fine-grain texture
- LED entry light can be integrated
- Camera can be integrated
- Ultra-robust mounting arm construction, vibration-resistant
- Optional configurations for country-specific field-of-vision regulations
- Ample supply of spare parts
- Left-hand and right-hand drive options
- Easy to disassemble
- Tool-free glass replacement (snap-and-slide locking)
- Various 12 V options available

### Mirror configurations

### **HS Main mirror II**

R 1200 (II E1 021203) heated, 24 V electrically adjustable

#### WWS Wide-angle mirror IV



R 300 (IV E1 021207) heated, 24 V manually adjustable

### **BS** Front crossview mirror



R 200 heated, 24 V manually adjustable

#### Folding feature manual or powered



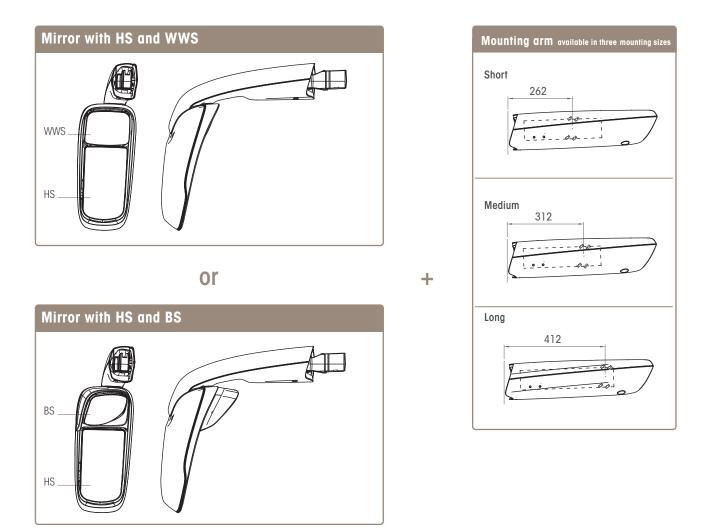
#### Camera

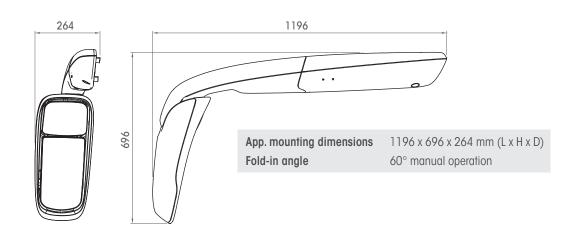


#### **LED** entry light



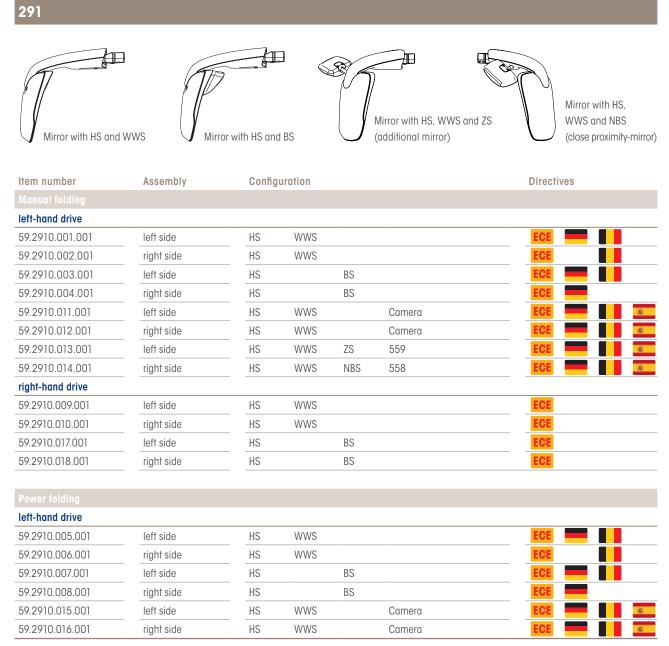
# System options





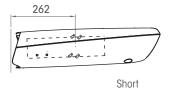
Coaches

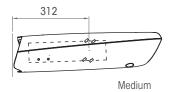
### Mirror configurations

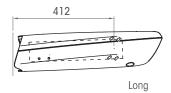


Additional options upon request

# 291







Item number		Assembly	Length	Equipment
Mounting arm				
61.2910.001.001	291-1	left side	Short	Covers
61.2910.002.001	291-1	right side	Short	Covers
61.2910.003.001	291-2	left side	Medium	Covers
61.2910.004.001	291-2	right side	Medium	Covers
61.2910.005.001	291-3	left side	Long	Covers
61.2910.006.001	291-3	right side	Long	Covers

Additional options upon request, including an integrated LED entry light. LED entry light retrofittable.

Accessories		
Item number		Length
Connecting cable to vehic	le	
09.2910.002.099	for HS and WWS	6.00 m
09.2910.003.099	2-pin for entry light or folding feature	6.00 m
Mirror adjustment switch		
08.3200.233	for 2-mirror operation	
Other		
08.3950.001.099	Controller for power folding mechanism	
08.2910.001.002	Power LED entry light 9 - 32 V incl. mounting clips	









Mirror System 277	20
Mirror System 278	22
Mirror System 1018 Bus	24
Mirror System 1041	26
Mirror System 1042	27
Mirror System 276	28



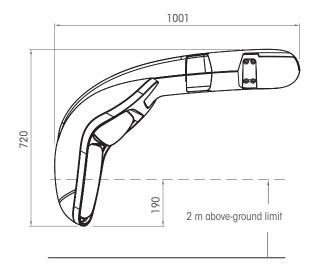
### Mirror configurations

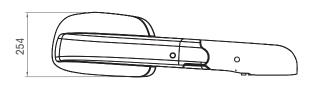












App. mounting dimensions $1001 \times 720 \times 254 \text{ mm}$  (L x H x D)Fold-in angle $60^{\circ}$  manual operation

60° power operation, 24 V with safety shut-off

Item number	Conf	figuration	Directives				
right-hand mount, heated 24 V							
Manual folding mirrors							
59.2770.210.001	HS	electrically adjustable	ZS	electrically adjustable ECE			
59.2770.211.001	HS	electrically adjustable	ZS	electrically adjustable ECE			
59.2770.310.001	HS	electrically adjustable	ZS	electrically adjustable ECE			
Power folding mirrors							
59.2771.210 *	HS	electrically adjustable	ZS	electrically adjustable ECE			
59.2771.310.001 *	HS	electrically adjustable	ZS	electrically adjustable ECE			

<sup>\*</sup> Use is limited to European requirement profiles and exclusively in conjunction with the controller for power folding mechanism 08.3950.001.099

Item number		Length
Connecting cables		
09.2770.211 + 09.2770.210	for 59.2770.211.001	6,00 m
09.2770.210	for 59.2770.210	6,00 m
09.2770.230	for 59.2771.210	6,00 m
09.2770.220	for 59.2770.110	6,00 m
09.2910.003.099	2-pin for entry light	6,00 m
Mirror switches		
08.3200.233	Switch for 2-mirror operation	
08.2770.001.000	Switch for 3-mirror operation	
Entry light/ Others		
08.2910.001.002	Power LED entry light 9 - 32 V incl. mounting clips	
08.3950.001.099	Controller for power folding mechanism	

City Buses

- ECE R46/02-compliant main and wide-angle mirrors
- Integrated wide-angle mirror
- Manual folding mirror
- Manually or electrically adjustable main mirror, heated
- Manually adjustable wide-angle mirror, heated
- Upright and overhang versions
- Paintable plastic (ABS) trim options with fine-grain
- · Ultra-robust mounting arm construction, vibration-resistant
- Ample supply of spare parts
- Easily detachable, direct contact connection (spring clips)
- Tool-free glass replacement (snap-and-slide locking)
- Use below 2 m permitted





Upright version

# **Mirror configurations**

# **HS Main mirror II**

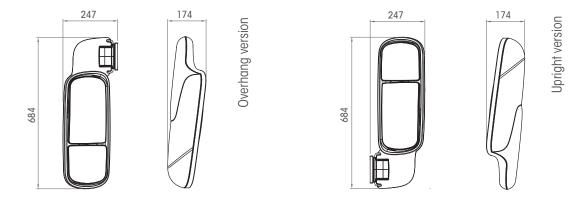
R 1200 (II E1 020951) heated, 24 V electrically adjustable

### WWS Wide-angle mirror IV



R 300 (IV E1 020952) heated, 24 V manually adjustable

HS and WWS



 $\textbf{App. mounting dimensions} \qquad 684 \times 247 \times 174 \text{ mm (L x W x D)}$ 

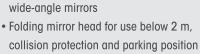
Item number	Assembly	Configu	Configuration					
Overhang version with direct contact connection 271, WWS manually adjustable								
59.2780.120.001	left side	HS	electrically adjustable	heated, 24 V	ECE			
59.2781.120	right side	HS	electrically adjustable	heated, 24 V	ECE			
59.2780.150.001	left side	HS	electrically adjustable	heated, 24 V	ECE			
59.2780.160.001	right side	HS	electrically adjustable	heated, 24 V	ECE			

 $<sup>^* \, \</sup>text{only in combination with wedge mount 278, item number 20.2780.630, and mirror adjustment switch, item number 08.2770.001.000} \\$ 

Accessories	
Item	
Wedge mounts	see Accessories - Wedge mounts – Direct Contact Connection 271,
Mirror switch	see Accessories – Mirror switch, page 87


# Mirror System 1018 Bus

City Buses



• ECE R46/02-compliant main and

- Manually or electrically adjustable main mirror glasses, heated
- Manually adjustable wide-angle mirror glasses, heated
- Paintable plastic (ABS) trim options with fine-grain texture
- Ultra-robust mounting arm construction, vibration-resistant
- Tool-free glass replacement (snap-and-slide locking)





left side

### Mirror configurations

#### **HS Main mirror II**

R 1200 (II E1 021281) heated, 24 V electrically adjustable

### WWS Wide-angle mirror IV

R 300 (IV E1 021282) heated, 24 V manually adjustable



right side

1018 Bus							
Item number Assembly Configuration D							
Mirror System 1018 Bus, heated 24 V							
59.1018.501.001	left side	HS	electrically adjustable	WWS	manually adjustable		ECE
59.1018.502.001	right side	HS	electrically adjustable	WWS	manually adjustable		ECE
59.1018.601.001	right side	HS	electrically adjustable	WWS	manually adjustable	with front mirror 389	ECE

Accessories		
Item number		Length
Connecting cables to veh	icle	
09.2910.002.099	for HS and WWS	6,00 m
09.2910.004.099	for HS and WWS	2,70 m
09.2910.005.099	for HS and WWS	3,50 m
Mirror Switch		
08.3200.233	for 2-mirror operation	
Paintable mirror head co	vers	
12.1018.001.000	left side	
12.1018.002.000	right side	

# Spiegelsystem 1041

Stadtbusse

- ECE R46/04-compliant main mirrors
- Front crossview mirror
- Modern design
- Suitable for city, intercity & tour buses
- Manually or electrically adjustable mirror glasses, heated
- Manual folding mirror arm
- Paintable plastic trim options with fine-grain texture
- Made from UV-resistant ASA
- Tool-free glass replacement (snap-and-slide locking)
- Ultra-robust mounting arm construction, vibration-resistant



eature

# Mirror configurations

#### **HS Main mirror II**

R1200 (II E1 041480) heated, 24 V electrically adjustable

### **ZS Auxiliary mirror**



R 200 heated, 24 V manually or electrically adjustable

HS und ZS

### 1041

Item number	Assembly	Config	Configuration			
Mirror System 1041, h						
Variants over 2m						
59.1041.001.001	right	HS	electrically adjustable	BS	manually adjustable	ECE
59.1041.002.001	right	HS	electrically adjustable	BS	electrically adjustable	ECE
Variants under 2m						
59.1041.004.001	right	HS	electrically adjustable	BS	manually adjustable, standard leng	th
59.1041.005.001	right	HS	electrically adjustable	BS	manually adjustable, 120mm extended	d

Accessories		
Item number		Lengths
09.1041.002.001	Connecting cable for mirror 1041	2,4 m
09.1041.004.001	Connecting cable for mirror 1041/1042 electrical WWS/BS	2,4 m
08.2910.001.002	Power LED entrance light 9-32V with mounting brackets retrofittable at 59.1041.005.001	2,4 m
09.2910.003.099	2-pole for entrance light	6 m
Other variants on real	rent .	A

Other variants on request

retrofittable

City Buses

- ECE R46/04-compliant main and wide-angle mirrors
- Modern design
- Suitable for city buses and coaches
- Use below 2 m permitted
- Manually or electrically adjustable mirror glasses, heated
- · Manual folding mirror head
- Paintable plastic trim options with fine-grain texture
- · Made from UV-resistant ASA
- · Tool-free glass replacement (snap-and-slide locking)
- Ultra-robust mounting arm construction, vibration-resistant





Upright version

# Mirror configurations

#### **HS Main mirror II**

R 1200 (II E1 041481) heated, 24 V electrically adjustable

#### WWS Wide-angle mirror IV

R 300 (IV E1 041482) heated, 24 V manually adjustable

#### 1042 Item number Assembly Configuration Directives **Overhang Version** 59.1042.001.001 left side HS WWS manually adjustable electrically adjustable 59.1042.002.001 HS WWS door assembly right side electrically adjustable manually adjustable 59.1042.004.001 HS WWS adapter a-pillar right side electrically adjustable manually adjustable 59.1042.005.001 HS left side electrically adjustable WWS manually adjustable **Upright Version** 59.1042.003.001 WWS left side HS electrically adjustable manuell verstellbar

Accessories			
Item number		Lengths	
20.1042.002.001	Slip-on wedge with connection cable for mirror 1042	2,1 m	
20.1042.003.001	Wedge mount with connecting cable for mirror 1042	2,5 m	
09.1041.004.001	Connecting cable for mirror 1041/ 1042 electrical WWS/BS	2,4 m	

- ECE R46/02-compliant main mirrors
- Manually or electrically adjustable main mirror, heated
- Manual folding feature
- Hidden wiring, direct contact connection
- Paintable surfaces
- Tool-free glass replacement (snap-and-slide locking)
- Easy to disassemble/ remove
- Overhang and upright versions
- 12 V and 24 V options available
- Use below 2 m permitted





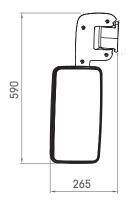
Upright version

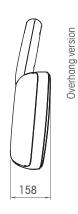
Overhang version

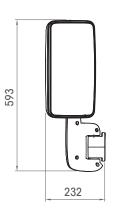
# Mirror configuration

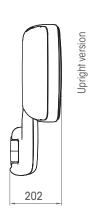


# 276









App. mounting dimensions

590 x 265 x 158 mm (L x W x D)

App. mounting dimensions

593 x 232 x 202 mm (L x W x D)

Item number Assembly Directives manually adjustable 59.2760.112 left side left-hand drive no wedge mount unheated ECE ECE 59.2760.212 left-hand drive right side no wedge mount unheated electrically adjustable 59.2761.112 left side left-hand drive heated, 12 V ECE no wedge mount **ECE** 59.2761.212 right side left-hand drive no wedge mount heated, 12 V **ECE** 59.2762.101 left side left-hand drive with wedge mount 271 heated, 24 V **ECE** 59.2760.007.001 left side, R 1200 left-hand drive heated, 24 V no wedge mount

Item number	Assembly				Directions
Upright version with direct of					
manually adjustable, R 1800	)				
59.2760.302	left side	left-hand drive	no wedge mount	unheated	ECE
59.2760.402	right side	left-hand drive	no wedge mount	unheated	ECE
electrically adjustable, R 180	00				
59.2761.302	left side	left-hand drive	no wedge mount	heated, 12 V	ECE
59.2761.402	right side	left-hand drive	no wedge mount	heated, 12 V	ECE
electrically adjustable, R 120	00				
59.2762.302	left side	left-hand drive	no wedge mount	heated, 24 V	ECE
59.2762.402	right side	left-hand drive	no wedge mount	heated, 24 V	ECE

Accessories	
Item number	
Wedge mounts	see Accessories - Wedge mounts – Direct Contact Connection 271 , page 52
Spiegelschalter	see Accessories – Mirror switch, page 54







- ECE R46/02-compliant main and wide-angle mirrors
- Modular system
- Variable mounting lengths and angles
- Highly adaptable to customer needs (e.g. vehicle interface)
- Folding mirror head for use below 2 m, collision protection and parking position
- Manually or electrically adjustable main mirror glasses, heated
- · Manually adjustable wide-angle mirror glasses, heated
- Paintable plastic (ABS) trim options with fine-grain
- Ultra-robust mounting arm construction, vibrationresistant
- Ample supply of spare parts
- Left-hand and right-hand drive options
- Optional: integrated film antenna
- Easy to disassemble
- Tool-free glass replacement (snap-and-slide locking)




### Mirror configurations

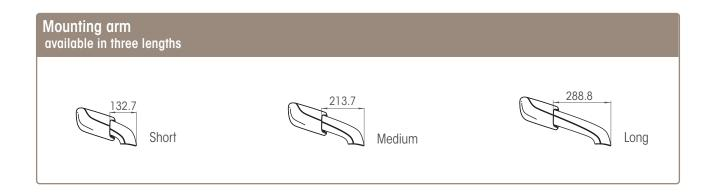


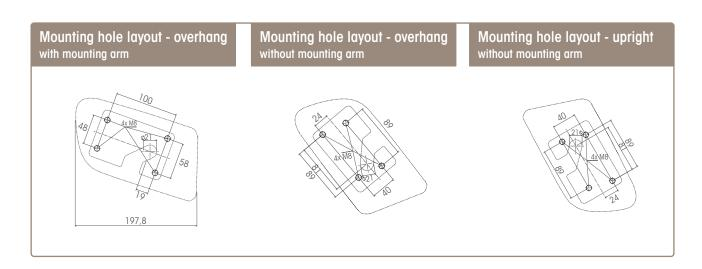


# System options



Motorhomes







# Standard factory-supplied configuration




Lower mounting arm cover, adapter plate, mirror head attached to mounting arm:

- without mounting base cover without upper mounting arm cover
- without mirror head cover

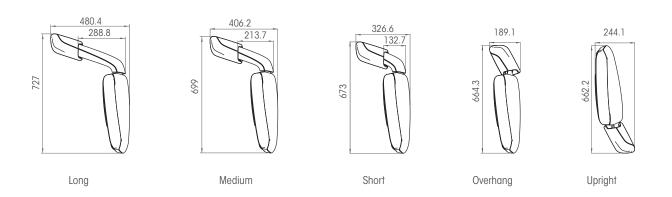






Motorhomes

### 1018



Item number	Assembly	Config	juration			Directives
Standard factory-supplie						
left-hand drive						
59.1018.001.001	left side	HS	WWS		overhang long	ECE
59.1018.002.001	right side	HS	WWS		overhang long	ECE
59.1018.003.001	left side	HS	WWS		overhang short	ECE
59.1018.004.001	right side	HS	WWS		overhang short	ECE
59.1018.005.001	left side	HS	WWS		upright	ECE
59.1018.006.001	right side	HS	WWS		upright	ECE
59.1018.007.001	left side	HS	WWS		overhang medium	ECE
59.1018.008.001	right side	HS	WWS		overhang medium	ECE
59.1018.015.001	left side	HS	WWS		overhang	ECE
59.1018.016.001	right side	HS	WWS		overhang	ECE
59.1018.019.001	right side	HS	WWS	antenna	overhang medium	ECE
right-hand drive						
59.1018.017.001	left side	HS	WWS		overhang medium	ECE
59.1018.018.001	right side	HS	WWS		overhang medium	ECE
59.1018.020.001	right side	HS	WWS	antenna	overhang medium	ECE

<sup>24</sup> V versions upon request, additional right-hand drive versions in standard lengths upon request

# Covers

Item number	Assembly	
Paintable covers include		
12.1018.004.000	left side/ right side	Lower mounting arm cover 1018, short
12.1018.006.000	left side/ right side	Lower mounting arm cover 1018, medium
12.1018.008.000	left side/ right side	Lower mounting arm cover 1018, long

Item number	Assembly			
12.1018.001.000	left side	Mirror head cover 1018 left side		
12.1018.002.000	right side	Mirror head cover 1018 right side		
12.1018.012.001	right side	Mirror head cover 1018 right side with antenna		
12.1018.003.000	left side/ right side	Upper mounting arm cover 1018, short		
12.1018.005.000	left side/ right side	Upper mounting arm cover 1018, medium		
12.1018.007.000	left side/ right side	Upper mounting arm cover 1018, long		
12.1018.009.001	left side	Mouting base cover 1018 left side		
12.1018.010.001	right side	Mounting base cover 1018 right side		

(not included in standard factory-supplied configuration)

Accessories			
Item number		Length	
Connecting cable to vehi	cle		
09.2910.004.099	for HS and WWS	2.70 m	
09.2910.005.099	for HS and WWS	3.50 m	
09.2910.002.099	for HS and WWS	6.00 m	
09.1018.004.001	for film antenna	4.50 m	
Mirror adjustment switch			
08.3200.233	for 2-mirror operation		







Tubular Bracket System 270, left side	40
Tubular Bracket System 270, right side	41
Main Mirrors	42
Wide-Angle Mirrors	44
Interior Mirrors	46
Special Application MIrrors	48

# Tubular Bracket System 270, left side

Components

• Slip-on bracket system for city buses, coaches (low-cost version)


- Suitable for main mirrors 373/ 363 or additional main mirrors
- Foldable mounting base, angular position can be factory-set from 0° to 180°, field-adjustable by +/- 8°
- Cabling for heater and glass adjustment integrated in tubular bracket
- Pluggable connection via connecting cable 248 with female socket or via direct contact connection 271 (no plug), see page 84
- Tubular bracket can be mounted in overhang or upright configuration, may also be mounted below 2 m depending on the angular position
- Dimensions: 500 x 160 x Ø 28 mm
- Additional configurations on request



The mirror heads are represented schematically only.

Item number	Configuration		
overhang			
58.2704.059	Tubular bracket with heating cable	Cable connection 248	wedge included
58.2704.090	Tubular bracket with heating cable	Direct contact connection 271	20.2710.620 *
upright			
58.2704.088	Tubular bracket with control cable	Direct contact connection 271	20.2710.620 *

<sup>\*</sup> Other wedges, see accessories pages



- Slip-on bracket system for city buses, coaches (low-cost version)
- Suitable for main mirrors 373/363 or additional main mirrors
- Foldable mounting base for carwash, angular position can be factory set between 0° and 180°, field-adjustable by +/- 8°
- Wiring (heating or control cable) in tubular bracket
- Pluggable connection via connecting cable 248 with female socket or via direct contact connection 271 (no plug), see page 84
- Tubular bracket mounted in overhang configuration; if mounted below 2 m, folding hinge can be included (folding rod)
- Dimensions for rigid version: 732 x 327 x Ø 28 mm
- Dimensions for folding version: 668 x 350 x Ø 28 mm
- · Additional configurations on request



Item number	Configuration		
rigid version			
58.2704.086	Tubular bracket with heating and control cable	Cable connection 248	wedge included
58.2704.093	Tubular bracket with heating and control cable	Direct contact connection 271	20.2710.630 *
folding version			
58.2705.001	Tubular bracket with brace, heating and control cable	Cable connection 248	wedge included
58.2705.002	Tubular bracket without brace, heating and control cable	Cable connection 248	wedge included

<sup>\*</sup> Other wedges, see accessories pages

# **Main Mirror**

### Components

# Main Mirror 363 (II E1 020923)

MaterialPlastic mirror housing (ABS)Housing384 x 205 x 120 mmBack coverRemovable, paintable

Clamp

**Glass unit** 368 x 189 x 40 mm

Heater 24 V



Item number	Assembly	Configuration		
Mirror head				
51.3635.204	left side		heated, 24 V	R 1200
51.3636.204	right side		heated, 24 V	R 1200
51.3635.206	left side	electrically adjustable	heated, 24 V	R 1200
51.3636.206	right side	electrically adjustable	heated, 24 V	R 1200

#### Item number

15.3802.840F	Glass unit	heated, 24 V	R 1200
11. 3730.210	Cover		

### Main Mirror 373 (II E1 020923)

MaterialPlastic mirror housing (ABS)Housing384 x 205 x 120 mmBack coverRemovable, paintable

Clamp

**Glass unit** 368 x 189 x 40 mm

Heater 24 V



Item number	Assembly	Configuration		
Mirror head				
51.3731.324	left side		heated, 24 V	R 1800
51.3732.324	right side		heated, 24 V	R 1800
51.3731.326	left side	electrically adjustable	heated, 24 V	R 1800
51.3732.326	right side	electrically adjustable	heated, 24 V	R 1800

#### Item number

Spare parts			
15.3731.470	Glass unit	heated, 24 V	R 1800
11.3730.210	Cover		

# Main Mirror 375 (II E1 020941)

**Material** Plastic mirror housing (ABS)

**Housing** 388 x 168 x 68 mm

**Components** Complete mirror assembly only

available with three components

Clamp Ø 28 mm

**Glass unit** 380 x 160 x 15 mm

Heater 24 V



#### Item number Configuration

Components left-side/ right-side, please order mirror head, glass unit, mounting element separately				
61.3752.147H	Mirror Head		heated, 24 V	without glass unit
61.3752.167H	Mirror Head	electrically adjustable	heated, 24 V	without glass unit
15.3752.470	Glass unit		heated, 24 V	R 1800
61.3780.100	Mounting element in	cluding cover		

# Main Mirror 378 (II el 03\*0018)

Material Plastic mirror housing (ABS)

**Housing** 433 x 188 x 85 mm

**Components** Complete mirror assembly only

available with three components

**Glass unit** 433 x 188 x 15 mm

Clamp

Heater 24 V



#### Item number Configuration

Components left-side/ r	ight-side, please order mirror	head, glass unit, mounting elemen	nt separately	
61.3782.147H	Mirror head		heated, 24 V	without glass unit
61.3782.167H	Mirror head	electrically adjustable	heated, 24 V	without glass unit
15.3784.470H	Glass unit		heated, 24 V	R 1800
61.3780.100	Mounting element in	cluding cover		



# Wide-Angle Mirror

Components

# Wide-Angle Mirrors 377 (IV el 03\*0019)

Material Plastic mirror housing (ABS)

**Housing** 200 x 200 x 68 mm

**Components** Complete mirror assembly only

available with three components

Clamp Ø 28 mm

**Glass unit** 200 x 200 x 15 mm

Heater 24 V



Item number	Configuration
Components left-side/	right-side, please order mirror head, glass unit, mounting element separately
56.3773.147	Mounting element including cover
61.3780.100	Mounting element including cover

# Wide-Angle Mirrors 386 (IV E1 021248)

MaterialPlastic mirror housingHousing219 x 170 x 120 mmBack coverRemovable, paintableGlass unit203 x 154 x 36 mmClampØ 22 bis 28 mm

Heater 24 V



Item number	Assembly	Configuration		
Mirror head				
56.3860.214	left side/ right side	heated, 24 V	R 400	
61.3865.124H	left side/ right side	heated, 24 V	R 300	
Item number				
Spare parts				
15.3861.114H	Glass unit	heated, 24 V	R 400	
11.3860.500	Cover 386			
09.2000.301	Heating cable, 2-pin, 2 m			
15.3862.174H	Glass unit	heated, 24 V	R 300	

# Wide-Angle Mirror Components

# Wide-Angle Mirror 906 (IV E1 020906)

Material Plastic mirror housing 209 x 218 x 136 mm Housing Back cover Removable, paintable Glass unit 204 x 195 x 58 mm



#### Item number

Mirror head left side/ right side						
heated 24 V						
56.9065.130	Mirror Head	clamp Ø 20 - 28 mm	Female socket	R 300		
56.9065.110	Mirror Head	clamp Ø 28 mm	Female socket	R 300		
unheated						
56.9065.132	Mirror Head	clamp Ø 20 - 28 mm		R 300		

#### Item number

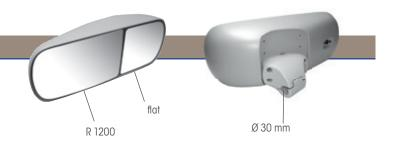
Spare parts			
15.9060.870H	Glass unit	heated, 24 V	R 300
15.9060.670F	Glass unit	unheated	R 300
11.9060.100	Cover 906		

# **Interior Mirror**

Components

# Interior mirror 256

MaterialPlastic mirror housingHousing545 x 219 x 227 mmR 1200 glass unit324 x 201 x 17 mmFlat glass unit199 x 195 x 17 mm



#### Item number

Mirror head, R 1200, flat	t e e e e e e e e e e e e e e e e e e e		
55.2561.110.002	Mirror head	electrically adjustable	MAN-Logic
55.2561.010	Mirror head	manually adjustable	
55.2561.111.001	Mirror head	electrically adjustable	MEKRA-Logic
Accessories – Connectin	g Cables		
09.2560.200	Control line 256 exterior		7,00 m

#### Item number

Spare parts				
15.2561.600	Glass unit	unheated	flat	
15.2561.640	Glass unit	unheated	R 1200	

### Interior mirror 300

Material Mirror housing with profile ring

 Housing
 Ø 305 mm

 Glass
 Ø 300 mm



#### Item number Configuration

Mirror head				
55.3000.002.001	Interior mirror with bracket and clamp	for Ø 30 mm	unheated	R 1800
55.3000.004.001	Interior mirror with bracket and clamp	for Ø 35 mm	unheated	R 1800

#### Item number

Spare parts			
51.3000.002.001	Mirror head		R 1800
61.3000.003.010	Mounting bracket	for Ø 30 mm	
61.3000.004.010	Mounting bracket	for Ø 35 mm	

# Interior mirror 364

Material Plastic mirror housing

 $\begin{array}{ll} \textbf{Housing} & 376 \times 187 \text{ mm} \\ \textbf{Glass} & 264 \times 175 \text{ mm} \end{array}$ 



unhaeted

#### Item number

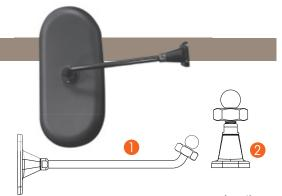
40.3640.222H

Mirror head				
51.3640.127	Mirror head	for tubular bracket Ø 14 - 20 mm	unheated	R 1800
11.1523.212	Holder, universal, black	2 clamp Ø 14 - 20 mm		
Item number				
Spare parts				

# Interior mirror 750

MaterialPlastic mirror housingHousing301 x 141 mmGlass295 x 135 mm

Replacement glass



Item number Configuration Length

Mirror head				
51.7504.044.001	Mirror head	unheated	R 450	
20.7504.044.001	Mounting bracket long	For screwing		229,5 mm
20.7504.003.001	Mounting bracket short (2)	for gluing		70,7 mm
20.7504.045.001	Mounting bracket medium	For screwing		

R 1800

# **Special Application Mirrors**

Components

#### 1009

Material Plastic mirror housing (ABS),

black

 Clamp
 Ø 18 bis 22 mm

 Glass HS
 255 x 286 mm

 Glass NBS
 180 x 85 mm



Item number	Assembly	Configuration		
Main mirror, R 1200, hou	sing 232 x 219 x 122 mm			
51.1009.000.001	left side/ right side	manually adjustable	unheated	
51.1009.081.001	left side/ right side	manually adjustable	heated, 12 V	2-pin female socket
on request	left side/ right side	manually adjustable	heated, 24 V	2-pin female socket
51.1009.113.001	left side/ right side	electrically adjustable	heated, 12 V	6-pin female socket
51.1009.009.001	left side/ right side	electrically adjustable	heated, 24 V	6-pin female socket
Combined HS and NBS, R	1200/ R300, housing 232 x 38	32 x 122 mm		
51.1009.017.001	left side/ right side	manually adjustable	unheated	
51.1009.049.001	left side/ right side	manually adjustable	heated, 12 V	2-pin female socket
on request	left side/ right side	manually adjustable	heated, 24 V	2-pin female socket
51.1009.097.001	left side/ right side	electrically adjustable	heated, 12 V	6-pin female socket
51.1009.025.001	left side/ right side	electrically adjustable	heated, 24 V	6-pin female socket

#### 1010

Material Plastic mirror housing (ABS),

black


**Clamp** Ø 14 bis 20 mm/ Ø 18 bis 22 mm

Housing 176 x 284 mm

Glass 145 x 277 mm (aspherical)




Item number	Assembly	Configuration		
Main mirror for 14 - 20 n	nm tubular diameter			
51.1010.000.001	left side/ right side	manually adjustable	unheated	R 1200
Main mirror for 18 - 22 n	nm tubular diameter			
51.1010.001.001	left side/ right side	manually adjustable	unheated	R 1200
51.1010.003.001	left side/ right side	manually adjustable	unheated	R 1200
51.1010.005.001	left side/ right side	manually adjustable	unheated	R 1200
51.1010.007.001	left side/ right side	manually adjustable	unheated	R 1200







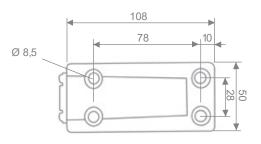


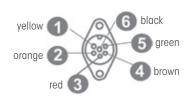
Wedge Mounts	
Cables	53
Switches/Others	54

# Wedge Mounts

Accessories

# Cable connection 248

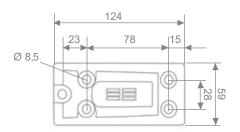


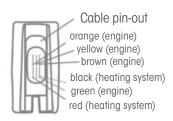




Item number	Configuration	Length	Blade Receptacle	
20.2480.210	no cable	_	_	
20.2480.211	with heating cable	2.50 m	_	
20.2480.216	with control cable	2.00 m	5.0 x 6.3 mm	
20.2480.217	with control cable	5.00 m	5.0 x 6.3 mm	
20.2480.218	with control cable	9.00 m	5.0 x 6.3 mm	
20.2480.219	with control cable	6.00 m	5.0 x 6.3 mm	
20.2480.221	with control cable	2.50 m	5.0 x 6.3 mm	
20.2480.222	with control cable	4.00 m	5.0 x 6.3 mm	
20.2480.223	with control cable	0.15 m	plug housing	
09.5000.300	cable with plug	5.00 m	receptacle housing	

### **Direct contact connection 271**







Item number	Configuration	Length	Connection
20.2710.610	no cable	_	<u>-</u>
20.2710.620	with control cable	0.50 m	-
20.2710.630	with control cable	2.50 m	-
20.2710.001.001	with control cable, ZINK	2.50 m	-
20.2710.650	with control cable	3.50 m	-
20.2710.640	with control cable	0.15 m	plug housing
09.5000.300	cable with plug	5.00 m	receptacle housing



# Heating cable with plug



Item number	Configuration	Length	
Version			
09.2070.101	2-pin, oval right-angle connector	2.00 m	
Version 2			
09.2000.301	2-pin, round right-angle connector	2.00 m	

# Control cable



Item number	Configuration	Length	Blade Receptacle	
09.3200.310	6-pin for single mirror operation	2.00 m	3 x 2.8 mm	
	for driver's or passenger's side		2 x 6.3 mm	
09.3200.320	6-pin for dual mirror operation	2.00 m	5 x 6.3 mm	
	for driver's and passenger's side			
	with mirror model 373/363,			
	for passenger's side with mirror			
	models 340 and 385			
09.3300.421	6-pin for dual mirror operation	2.00 m	5 x 6.3 mm	
	for driver's side with mirror			
	models 340 and 385			

# **Switches/Others**

Accessories

# Mirror switches





Item number	Configuration	
Version 1		
08.3200.233	Switch for 2-mirror operation 12 V/ 24 V	Blade connector, 6.3 mm
Version 2		
08.2770.001.000	Switch for 3-mirror operation	Blade connector, 2.8 mm within compact connector

### Entry lights/ controller






Item number	Configuration	
08.2910.001.002	Power LED entry light 9 - 32 V incl. mounting clips 3	
08.3950.001.099	Controller for power folding mechanism 4	

### Blind spot indicator

The in-mirror blind-spot indicator is ergonomically advantageous, because the color LED indicator provides additional information about the area behind the vehicle when the driver routinely checks the mirror during back-up maneuvers. An audible alarm option is available to warn the driver whenever a minimum distance is exceeded.









Camera Overview	58
Analog and Digital Platform Camera	60
Platform Camera Brackets	62
Shutter Camera Bracket with Integrated LED Lamp	63
CMOS Camera and CMOS Spherical Camera	64
Brackets and Accessories CMOS Camera	66
Monitor Overview	68
Cables	70
DVS Features/ Applications	72
GPS / CAN Turn Assist System	74
Turn Assist System with Side View Camera	78

# **Camera Overview**

Camera monitor systems

Our new generation of cameras is based on a high-quality modular development platform allowing the implementation of customized solutions in a camera that is perfectly tailored to our customers' requirements.

With installed dimensions of  $35 \times 35$  mm, the extremely rugged camera components are highly compact. The length of the camera varies with the individual models, however, the minimum length of every model is 34 mm which makes it easy to integrate and attach almost anywhere in or on the vehicle. The modular design allows for a wide variety of image sensors as well as image processing and transmission technologies to be combined, providing a customized and cost effective solution uniquely adapted to the individual needs of the customer.

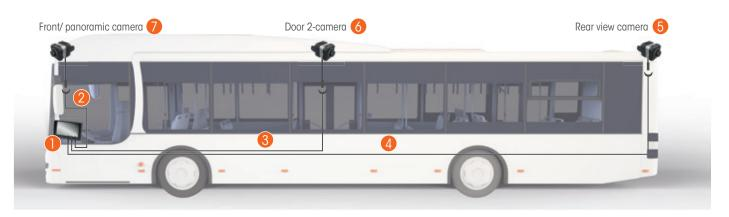
The available image sensors are automotive-grade and offer image resolutions from standard VGA up to 1.2 mega pixels. The image processor is matched to the performance characteristics of the specific image sensor. Transmission technology options include analog PAL or NTSC based video transmission as well as digital transmission standards such as Fast Ethernet or BroadR-Reach.

It is also possible to combine the platform components with various lenses providing different horizontal aperture angles. Aperture angles for analog options include 70°, 100°, and 120°, and for digital options 100°, 120°, 160°, and 176° (wider aperture angles are also supported).

The MEKRA Lang platform camera features a particularly rugged housing which makes it perfectly suited for rough environmental conditions. And thanks to its high-performance integrated heating system, which de-ices the lens within just a few minutes, the camera can be operated under all weather conditions.



# Sample application



Item number	No.			Length
MEKRA Lang camera mo	nitor system			'
24.1301.501.099	0	MCM-5029	LED TFT-color monitor 7"	
09.1301.003.099	2	MAC-5052	Connecting cable	5,00 m
09.1301.005.099	3	MAC-5054	Connecting cable	16,00 m
09.1301.006.099	4	MAC-5055	Connecting cable	21,00 m
28.1307.011.099	5	MCC-5524	Rear view camera 100° VZA	
28.1307.006.099	6	MCC-5480	Side view camera 120°	
28.1307.004.099	7	MCC-5478	Front view camera 70°	



# **Analog and Digital Platform Cameras**

Camera monitor systems

### Analog camera 1307

Video system NTSC or PAL

Image resolution 640 x 480 pixels (W x H)

NTSC: 720 x 486 pixels (W x H), PAL: 720 x 576 (B x H) Image display

Image sensor

MEKRA,  $\emptyset$  < 18 mm, ADR tested, IP 69 K Connector

70°, 100° or 120° Aperture angle

Cable ADR tested, oil and gasoline resistant, 0.3 m (only Pigrail)

50 G Shock resistance

Contrast ratio >1:50 at 0.5 lux Min. illumination

FBAS 1Vpp at 75  $\Omega$ Video output

< 1 W (< 3.5 W, with heating system ON) Power consumption

-40 °C to +85 °C Operating temperature -40 °C to +90 °C Storage temperature

IP 69 K **Protection class** 9 - 36 V Operating voltage



Item number	Aperture angle	
NTSC color camera		
28.1307.004.099	70°	horizontal
28.1307.005.099	100°	horizontal
28.1307.006.099	120°	horizontal
28.1307.011.099	100°	horizontal low distortion
PAL color camera		
28.1307.001.099	70°	horizontal
28.1307.002.099	100°	horizontal
28.1307.003.099	120°	horizontal
28.1307.010.099	100°	horizontal low distortion

#### Ethernet camera 1308

Video transmissionUDP or RTPVideo compressionMJPEG or H.264

**Image resolution** 1280 x 720 pixels (W x H)

**Image display** 45 Hz to 1280 x 960 pixels, 60 Hz to 1280 x 720 pixels

Image sensor 1,2 MP

**Aperture angle** 100°, 120°, 160° or 176°

Shock resistance 50 G

Min. illumination Contrast ratio >1:50 at 0.5 lux

**Power consumption** < 1 W (< 3.5 W, with heating system ON)

Operating temperature  $-40 \,^{\circ}\text{C}$  to  $+85 \,^{\circ}\text{C}$ Storage temperature  $-40 \,^{\circ}\text{C}$  to  $+90 \,^{\circ}\text{C}$ 

Protection class IP 69 K Operating voltage 9 - 36 V



Ite	m num	ber	Aperture	angle

Digital platform camera				
28.1308.001.099	100°	24 V	horizontal	
28.1308.003.099	120°, 160°	24 V	horizontal	
28.1308.005.099		24 V	horizontal	

#### Advantages of the platform camera

- Very compact camera can be easily integrated in the vehicle body, roof, mirror, etc.
- Higher resolution sharper image (digital camera)
- Each camera can be controlled separately (digital camera)
- Reduced network wiring requirements result in cost savings (digital camera)
- Digital signals may be used for additional information purposes (digital camera)
- Digital camera can control additional components, e.g. our shutter camera bracket
- Platform concept allows for quick and easy adjustments

# **Brackets**

Camera monitor systems

#### Platform camera brackets

#### Mounting bracket with roof

**Dimensions** 53 x 58 x 58 mm (W x H x D)

Material Stainless steel

Item number

11.1307.028.099

#### **Ball bracket**

**Dimensions** 80 x 71 x 42 mm (W x H x D)

**Orientation** flexible adjusted

Adjustment Thanks to its swivel head design,

the camera can be rotated  $0^{\circ}$  -  $360^{\circ}$ .

Material ABS plastics

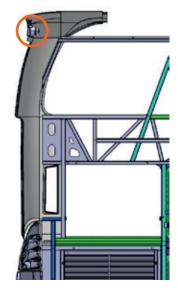
Item number

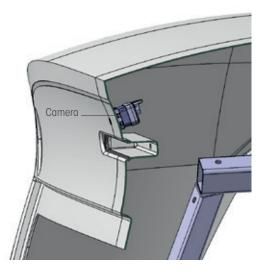
11.1307.027.099



#### Example for integration in the back of a bus

One of the critical advantages this camera offers is the fact that it can be effort-lessly and seamlessly integrated into any component at virtually any appropriate vehicle location. For example, this camera can be perfectly placed and used inside buses. Thanks to its modular design, it is possible to generate highly individualized solutions for each customer with minimal development effort. The individual components are extremely robust and compact in size, making the camera particularly easy to handle.





# **Shutter Camera Bracket with Integrated LED Lamp**

Camera monitor systems

#### Shutter camera bracket with integrated LED lamp

**Dimensions** 114 x 96 x 107 (W x H x D)

**Adjustment** Camera is rigid within bracket; for shutter

camera bracket mounting positions (see below)

Material ABS plastics

Operating temperature -40 °C bis + 85 °C

Operating voltage 12 - 24 V
Protection class IP 67



Item number

61.1307.014.099	Shutter case	24V
61.1307.015.099	Shutter case	12V

#### Shutter camera bracket mounting positions











#### Advantages of the shutter camera bracket

- · Camera protection
- · Improved night vision
- · Rugged design
- Shutter camera bracket and gears are decoupled from one another
- Very high IP rating (IP 67 = can be submerged in water for 30 minutes)
- Choice of various mounting positions (see next page)
- Shutter camera bracket can be used with both analog and digital cameras
- · Lateral cable routing
- Temperature range from -40 °C to + 85 °C
- One second opening time and one second closing time
- 12 V and 24 V operating voltage

#### Advantages of the LED lamp

Optimized night vision: In complete darkness, an 8 x 8 m area is

illuminated uniformly.

Only one LED is required.

No integrated filter: Produces an image with high color

fidelity. No black and white image.

IR range: An IR range is used, within which the

human eye cannot detect the red light of the LED. Consequently, ECE approval is not required and the LED can be installed

anywhere on the

vehicle.

Intelligent control: The LED is controlled by a brightness

sensor.

# CMOS Camera and CMOS Spherical Camera

Camera monitor systems

### CMOS Cameras 1301

#### **CMOS Camera**

**Dimensions** 65 x 59 x 50 mm (B x H xT)

Operating voltage 10 - 36 V

Operating temperature  $-40 \,^{\circ}\text{C}$  bis  $+85 \,^{\circ}\text{C}$  Opening angle  $70^{\circ}/100^{\circ}/120^{\circ}/130^{\circ}$ 

Shock resistance 50 G

**Protection class** IP 69 K, dust-tight, resistant to high-pressure cleaners

Plug connection MEKRA, IP 69 K
Video format NTSC / PAL (analog)

Heated and extra hardened front glass

Made in Germany

ADR-tested 🗸





⑤ RoHS F© C €

Item number		Aperture angle
Video format PAL		
28.1301.008.099	CMOS camera 70° PAL	70°
28.1301.002.099	CMOS camera 100° PAL	100°
28.1301.004.099	CMOS camera 120° PAL	120°
28.1301.006.099	CMOS camera 100° PAL low distortion	100°
28.1301.175.099	CMOS camera 100° PAL With distance marking	100°
28.1301.050.099	CMOS camera 130° PAL	130°
Video format NTSC		
28.1301.007.099	CMOS Kamera 70° NTSC	70°
28.1301.001.099	CMOS Kamera 100° NTSC	100°
28.1301.003.099	CMOS Kamera 120° NTSC	120°
28.1301.005.099	CMOS Kamera 100° NTSC low distortion	100°
28.1301.176.099	CMOS Kamera 100° NTSC With distance marking	100°
28.1301.051.099	CMOS Kamera 130° NTSC	130°

#### **Accessories for CMOS cameras**

#### **Design holder**

**Abmessungen** 125 x 102 x 73 mm (WxHxD) Visually appealing design holder

Ausrichtung flexible adjusted
Material ABS plastics



11.1301.018.099 Design holder



### CMOS spherical camera 1301

Video system NTSC or PAL

Image resolution 640 x 480 pixels (W x H)

Image display NTSC: 720 x 486 pixels (W x H), PAL: 720 x 576 (B x H)

ConnectorMEKRA,  $\emptyset$  < 18 mm, ADR-geprüft, (IP 69 K)</th>CableADR tested, oil and gasoline resistant, 0.5 m

**Housing** Pressure-molded aluminum, painted black, dust-proof and resistant to

high-pressure cleaning (IP 69 K), heated and extra hardened front glass

Shock resistance 50 G

Min. illumination Contrast ratio >1:50 at 0.5 lux

**Video output** FBAS 1Vpp at 75  $\Omega$ 

**Power consumption** < 1 W (< 3.5 W, with heating system ON)

Operating temperature  $-40 \,^{\circ}\text{C}$  to  $+85 \,^{\circ}\text{C}$ Storage temperature  $-40 \,^{\circ}\text{C}$  to  $+90 \,^{\circ}\text{C}$ 

Protection class IP 69 K Operating voltage 9 - 36 V

Outside dimensions, excluding bracket 55 x 47 mm (DxT)



NTSC color camera		
28.1301.011.099	70°	horizontal
28.1301.013.099	100°	horizontal
28.1301.017.099	100°	horizontal low distortion
28.1301.039.099	120°	horizontal
PAL color camera		
28.1301.012.099	70°	horizontal
28.1301.014.099	100°	horizontal
28.1301.038.099	120°	horizontal



# **Brackets and Accessories CMOS Camera**

Camera accessories

#### Camera bracket made from shock-proof ABS plastics, black, UV resistant

#### Standard bracket

**Dimensions** 90 x 100 x 73 mm (W x H x D)

**Orientation** flexible adjusted

**Adjustment** thanks to its swivel head design,

the camera can be rotated  $0^{\circ}$  -  $360^{\circ}$ .

Material ABS plastics

Item number

20.5630.400

11.1301.016.099 without E1 number

#### **Design bracket**

**Dimensions** 125 x 102 x 73 mm (W x H x D)

**Orientation** flexible adjusted

**Adjustment** thanks to its swivel head design,

the camera can be rotated  $0^{\circ}$  -  $360^{\circ}$ .

Material ABS plastics

Item number

20.5631.400

11.1301.019.099 without E1 number

#### Standard bracket for spherical camera

**Dimensions** 80 x 71 x 29 mm (W x H x D)

**Orientation** flexible adjusted

**Adjustment** thanks to its swivel head design,

the camera can be rotated 0° - 360°.

Material ABS plastics

Item number

20.5620.601 Standard bracket for spherical camera







# Camera bracket, stainless steel

#### **Mounting bracket**

**Dimensions** 87 x 70 x 65 mm (W x H x D)

**Orientation** flexible adjusted

**Adjustment** the camera can be tilted 180° within the bracket

and swiveled with the bracket

Material Stainless steel

Item number

11.1200.501.099



**Dimensions** 87 x 74 x 74 mm (W x H x D)

**Orientation** flexible adjusted

**Adjustment** the camera can be tilted 180° within the bracket

and swiveled with the bracket

Material Stainless steel

Item number

11.1200.502.099



**Dimensions** 66 x 66 x 19 mm (W x H x D)

Item number

20.5640.101








# **Monitor Overview**

Camera monitor systems

Our camera monitor systems will increase your efficiency and safety at work. A properly installed system with all components securely attached can help minimize property damage and prevent personal injuries. It also comes with significant ergonomic advantages and better comfort.

Its rugged design withstands even the most extreme conditions and its range of global applications is virtually unlimited.





### TFT color monitors

### MEKRA Lang 7" surround view monitor

- Dimensions: 189 x 119 x 44 mm (B x H x T)
- $\bullet$  Images can be rotated 90°, 180° and 270°
- Display modes are freely configurable
- Multiple trigger signals can be employed
- Up to 9 views are freely configurable
- Kit with sun visor, bracket and connection cable



### MEKRA Lang 7" TFT-LCD quad monitor IP 65

- Dimensions: 189 x 119 x 44 mm (W x H x D)
- Picture-in-picture (PiP) display
- Up to 4 camera inputs can be selected
- Up to 4 trigger signals can be employed
- Kit includes sun visor, bracket, and connecting cable (24.1301.501.099)



Item number		Spare parts		
24.1301.512.099	Surround View Monitor 7	Kit with sun visor, holder and connection cable		
24.1301.501.099	TFT-LCD Monitor Quad 7	Kit with sun visor, holder and connection cable		



# Cables

Camera monitor systems

# MEKRA Lang cables for analog camera system

### Mini-DIN - MEKRA (m-f)

Item name Length	Adapter cable 0.5/ 5/ 11/ 16/ 21 m	
Item number	Length	
09.5610.352	0.5 m	
09.1201.007.099	5 m	
09.1201.006.099	11 m	
09.1201.008.099	16 m	
09.1201.009.099	21 m	

### AMP - MEKRA (f-f) Direct connection camera to monitor

Item name Length	Adapter c 0,5/ 5/ 1	cable 1/16/21 m				
Item number	Length		without grommet	Item number	Length	with grommet
09.5610.360	0,5 m	without grommet				
09.1301.003.099	5 m	without grommet		09.1307.008.099	5 m	with grommet
09.1301.004.099	11 m	without grommet		09.1307.007.099	11 m	with grommet
09.1301.005.099	16 m	without grommet		09.1307.006.099	16 m	with grommet
09.1301.006.099	21 m	without grommet		09.1307.005.099	21 m	with grommet

# Multikabel MEKRA - MEKRA (m-f) Extension cable

Item name Length	Adapter cable 5/11/16/21 m			
Item number	Length without grommet	Item number	Length	with grommet
		09.1301.014.099	0,5	with grommet
09.5610.111	5 m without grommet	09.1307.013.099	5 m	with grommet
09.5610.121	11 m without grommet	09.1307.012.099	11 m	with grommet
09.5610.131	16 m without grommet	09.1307.011.099	16 m	with grommet
09.5610.141	21 m without grommet	09.1307.010.099	21 m	with grommet

# MEKRA (m) - open End

Item name Length	Repair kit 0,5 m	
Item number	Length	
09.5610.050	0,5 m	

# MEKRA (f) - open End

Item name Length	Repair kit 0,5 m	
Item number	Length	
09.5610.051	0,5 m	

# MEKRA Digital VisionSystem (DVS) Generation I

DVS Features/ Applications

# Ready for the road?

MEKRA Lang GmbH & Co. KG is a global player in the field of specialized vision systems for the commercial vehicle industry. Our success is based on our strong innovative spirit and our consistent willingness to embark on new ventures and production methods. Consequently, we are deeply committed to applying our long-standing expertise in the area of mirror system production to the development of electronic vision systems. Our MEKRA Digital Vision System sets a new standard for mirror replacement systems in the commercial vehicle industry.

It is the first mirror replacement system to have received Europe-wide TÜV approval and the first to be installed as a standard truck component in series production. Making the most of our innovative strength, we are taking reliability, form, and function to the next level. It is our mission to revolutionize the market and contribute to making road traffic safer for everyone.

Read on to find out what makes this system so unique and how partnering with us as specialists in the field of electronic vision systems could benefit the development of your future vehicles



### **Features**

The design of a vehicle's frontal area plays an important part in determining its air resistance. The lower the air resistance, the lower the vehicle's fuel consumption. At MEKRA Lang, we have made our mission to help reduce fuel consumption significantly. Our sleek single camera concept lives up to this goal while providing a uniquely innovative solution.

Our mirror replacement system combines fuel efficiency with perfect vision.








Perfect vision at day & night



Perfect vision at in rain



Improved ergonomics

# **Project related applications on request**



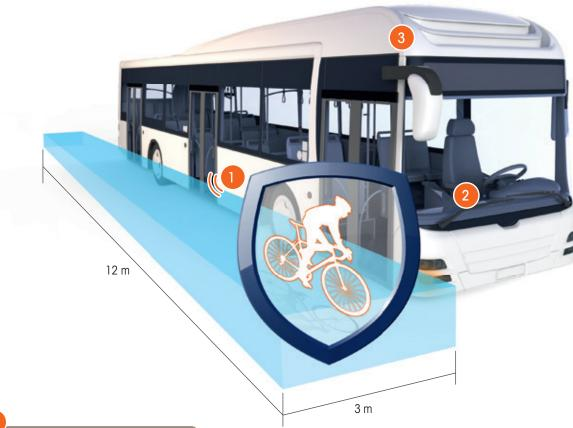
# Intelligent and tough

GPS/ CAN Turn Assist System

### AAS turn assist system

The AAS-GPS/ CAN turn assist system is based on the PRECO Preview Side Defender® II FMCW radar sensor. The object detection system alerts drivers of medium-size and heavy-duty commercial vehicles (>3.5 t) when other road users are in the danger zone next to the vehicle.

- Thanks to its intelligent operating modes, the AAS triggers alerts when bicyclists or other vehicles enter the detection zone. False alerts due to stationary objects are kept to a minimum.
- The radar sensor features a built-in self test (BIST) function.
- Specifically developed for this application, the wide horizontal field of vision (up to +/-85°) covers an area approximately 12 m long and 3 m wide next to the vehicle.
- The LED display on the A-pillar provides the driver with visual alerts.
- When the turn signal is activated, an additional audible alert is generated.
- The sensor can handle tough environmental conditions and works during the day and at night.



The rugged **sensor** holds up to tough environments and detects and categorizes multiple objects at the same time. Depending on the situation, it differentiates between stationary and moving objects

That is why the sensor can also be used as a lane-change assistant at higher speeds.

The in-cab **display** on the A-pillar provides the driver

with reliable visual and audible alerts when potential dangers arise next to the vehicle. Additionally, all system function status reports are displayed here.

The vehicle speed is essential for the accurate assessment of a given traffic situation. It is provided in one of two ways: by an active **GPS antenna** or the vehicle's own CAN bus.

### Turn assist system

### **CAN**



Item number

61.1312.001.099



Item number

61.1312.002.099





Sensor	
Frequency range	24 GHz
Operating voltage	9 - 33 V
Dimensions	103 x 124 x 33 mm (W x H x D)
Temperature range	-40 °C to +85 °C
Protection class	IP 69 K
Vibration resistance	25 G



Display	
Power supply	Via radar sensor
Dimensions	50 x 27 mm (DM x T)
Temperature range	-40 °C bis +85 °C
Protection class	IP 67
Vibration resistance	10 G
Housing	ABS plastics, black

# Intelligent and tough GPS/ CAN Turn Assist System

### Turn assistant 1312

### Item number

Turn-off assistant 1312 Kit: Sensor / Display (without connection cable)				
61.1312.006.099	System AAS CAN	Sensor/Display	LHD	
61.1312.004.099	System AAS GPS	Sensor/Display	LHD	
61.1312.005.099	System AAS GPS	Sensor/Display	RHD	
61.1312.007.099	System AAS CAN	Sensor/Display	RHD	

### Item number

Accessories, single comp	ponents, cables		
08.1312.001.099	Sensor CAN		
24.1312.001.099	Display GPS		
24.1312.002.099	Display CAN		
09.1312.006.099	Chassis cable AAS	7,6 m	
09.1312.007.099	Cabin cable AAS	1 m	

## For even more safety when turning right

Turn assist 1314 AAS BSIS 151

- · Meets the latest guidelines for
- Turn assistants according to UN ECE R151
- 180° Detection without blind spots
- · Quick installation
- Establish voltage supply only
- im Standardverbau keine Kalibrierung notwendig
- · No calibration necessary in standard shoring
- · no vehicle signals necessary
- Suitable for almost all types of vehicles
- Large monitoring area of 70 meters x 4.5 meters
- Registration according to ABE 92031\*00 for the type: "ABE 100 ID" to obtain the possible eligibility of BSIS 151. For example at IBB Berlin.



Technical data sensor

Frequency range

Detection range

Horizontal angle

Operating voltage

Temperature range

Vibration resistance

Protection class

Warning zone

Dimensions

Weight

Power

Coverage

76-77 GHz

80 m x 7 m

70 m x 4,5 m

37 m x 4,5 m

115 x 9,5 x 41 mm (B x H x T)

180°

230 g 7 W

8 - 32 V

IP 69 K

50 G

-40 °C bis +85 °C

LED-Display

### Integrated Measuring Unit (IMU)

Among other things, the IMU contains sensors for determining speed and direction change. In this way, all the necessary data is determined without any further tapping on the vehicle. Installation is thus considerably simplified.

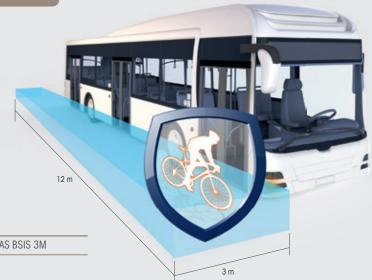
### Spare parts

- 180°Side radar
- LED display
- Wiring harness
- Inertial Measurement Unit (IMU)

### Warning zone 37 m x 4.5 m

This is divided into three individual

The position of the object is thus quickly visible to the driver.



Item number

09.1314.002.099 Extension line 1314 AAS BSIS 3M


Safety first
Turn Assist System with Side View Camera



Making a right turn at an intersection requires the bus driver's full attention. Bicyclists and pedestrians find themselves in dangerous situations, especially when making eye contact is impossible.

- Within just a few seconds, bus drivers have to process and evaluate large amounts of information.
- Mirrors alone cannot provide complete visibility of all areas around a bus.
- Poorly adjusted mirrors exacerbate the problem by reducing visibility even more.
- Bicyclists and pedestrians are often unaware of the dangerous situation.
- The risk of accidents is frequently increased by inattention and time pressure of those involved.







### Side view camera

Shock resistance	50 G
Operating voltage	10 - 36 V
Dimensions	Camera: 65 x 59 x 50 mm (W x H x D) Bracket: 80 x 71 x 28 mm (W x H x D)
Aperture angle	70°/ 100°/ 120°
Video format	PAL or NTSC
Temperature range	-40 °C bis +80 °C
Protection class	IP 69 K
Orientation	flexible adjusted
Bracket material	ABS plastics
Adjustment	Thanks to its ball shape, the camera can be rotated 360°

### 7" MEKRA LED monitor

Resolution	800 x 480 pixels
Operating voltage	9 - 36 V
Video format	PAL/NTSC (automatic)
Camera inputs	4, split screen available
Aspect ratio	7″/16:9
Day/ night switching	Automatic, sensor-based
Power consumption	app. 10 W
Protection class	IP 65

Side view camera

The side view camera covers the critical area on the right side of the vehicle, making it easier for the driver to assess the situation correctly.

The image can be displayed on an additional monitor or the existing on-board information systems.

### Surround view monitor

 $360^{\circ}$  visibility can be achieved using the surround

view monitor.

When the vehicle makes a turn, the side view camera's image is displayed in full screen mode.

### Everything at a glance

Both the control box and the monitor can be used to expand this system to include up to 4 cameras. For example, safety around the vehicle can be increased by employing the rear view camera.

Turn signals, reverse gear or a variety of other vehicle signals can be used for activation.



Service





Maintenance and Contact Connections 271 and 248	82
Installation Information/ Glass Replacement	83

### **Maintenance and Contact Connections 271 and 248**

Service

### Maintenance and contact connection

Although the installation and wedge mount systems as well as the electrical connectors are designed for convenient, toolfree removal and replacement of the mirror assemblies, it is not recommended to perform these activities on a daily basis.

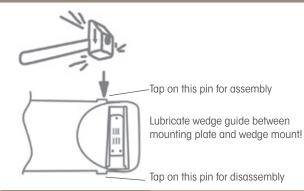
### Maintenance information for direct contact connection 271 and cable connection 248

**Important:** The contact element which is attached to

the vehicle must be kept clean and dry. If Lubricate wedge guide between required,

lubricate with contact grease.

Caution: Do not use graphite grease!



### Direct contact connection 271



The direct contact connection system 271 consists of two contact elements, one of which forms part of the mounting base, while the other forms part of the wedge mount. By dovetailing these two elements, the spring clips on the mounting base make a connection with the contact area in the wedge mount. The mounting base element is equipped with a rubber gasket to protect against water ingress. When the two elements are dovetailed, the rubber gasket also serves the function of cleaning the contact area on the wedge.

The contact elements must be kept clean and dry and should be lubricated with contact grease (no graphite grease!) if required. It is important to ensure that the mating dovetails are securely in place.

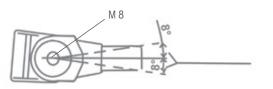
To facilitate assembly or disassembly, use a rubber mallet to lightly tap on the corresponding pins or the mounting base.

## **Assembly Information/ Glass Replacement**

Service

### Assembly information for mounting base system 270/271

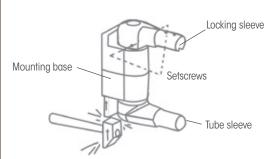
## Fine-tuning the tubular bracket angle at the mirror arm pivot point



Cross-section of the swivel joint (upper tube connector)

Adjust the two setscrews M8 x 16 to achieve the desired angle between travel direction and mirror arm. Once adjusted, tighten both screws to a torque of M = 8 + 1 Nm. The maximum adjustability

## Disassemble the mirror arm directly at the mounting base



**Important:** Lubricate the dovetail between wedge mount and mounting basefetten!

### Mirror head glass replacement

### Main mirror/ wide-angle mirror


### Removal:

- 1. Tilt glass unit down completely
- 2. Pull glass unit up and out
- 3. Disconnect heating cable



### Installation:

- Tilt adjustment unit (power/ manual) down
- 2. Connect heating cable
- 3. Slide glass unit top-down onto adjustment unit
- 4. Verify that unit is securely in place



### Removal:

- 1. Set glass in neutral position
- 2. Adjust glass sideways
- 3. Detach glass unit from locking hooks and remove from ball plate
- 4. Disconnect heating cable

### Installation:

- 1. Connect heating cable
- 2. Align centering guides of glass unit with ball plate
- 3. Position glass unit and press down on its center until it locks into place
- 4. Verify that unit is securely in place







### **General Terms and Conditions**

As of: 09/2020

#### I. General Provisions

The contractual relationship between us, MEKRA Lana GmhH & Co. KG ("MEKRA Lang"), and our customers ("Purchaser") is governed exclusively by the following General Terms and Conditions, which are intended for purchases by entrepreneurs as such term is defined in § 14 BGB (German Civil Code), Any conflicting or deviating conditions on the part of the Purchaser, even if known to us, shall not become part of the contract. Our offers are always subject to change without prior notice. Our General Terms and Conditions of Sale and Delivery are considered accepted upon placement of the order, at the latest upon receipt of the merchandise. These General Terms and Conditions of Sale and Delivery apply to all ongoing business relationships as well as to all future transactions. Should individual provisions be or become invalid, in whole or in part, it will not affect the validity of the remaining provisions of this contract. In such case, MEKRA Lang and the Purchaser shall effect an arrangement that comes as close as possible to the intended purpose. Until such time, the applicable legal provisions shall apply

### II. Contract Conclusion and Prices

- By placing an order, the Purchaser bindingly states its intent to buy the merchandise it has ordered, which is valid and binding for a period of two weeks. We have the right to accept the underlying contractual offer within two weeks after receipt thereof. Acceptance will be either by means of an explicit written declaration, or through delivery of the goods to the Purchaser.
- 2. Contract conclusion is conditional on the correct and timely delivery to us by our subsuppliers. This only applies in the event that the non-delivery is not attributable to us, in particular, in cases in which congruent hedging transactions are concluded with our own suppliers. The Purchaser will promptly be informed about the non-availability of the merchandise, and the equivalent, insofar as already paid, will be reimbursed immediately.
- All contractual financial obligations are to be fulfilled exclusively in EURO.
- Prices are net ex-factory or warehouse. Freight, packaging and import costs, as well as customs duties and any additional applicable taxes are the responsibility of Purchaser.

### III. Delivery Times and Obligations

- Scope, means, and date of the delivery shall be subject to written or electronic confirmation by us. Partial shipments are possible and permitted.
- 2. Confirmed delivery deadlines shall only be binding provided that there is an undisturbed process of operation and distribution; we shall not be liable for any delays in delivery, or, in the alternative and at our discretion, we shall have the right to cancel deliveries without any obligation for subsequent deliveries in the event of a case of force majeure or other disruptive events occurring either at our facilities, at the facilities of our suppliers, or logistics and transportation contractors (which events include, but are not limited to, operational or transport disruptions, fire, floods, labor, energy, or traffic shortages, strikes, lockouts, government actions, as well as technical or technological situations), and which make the fulfillment of the contract considerably more difficult.
- If not agreed otherwise, we have the right to deliver earlier than the scheduled delivery time. Furthermore, deliveries of up to two weeks past a confirmed delivery date shall not be considered delayed, except where there is an express agreement to the contrary.
- 4. Delivery deadlines are considered to be met at the time the merchandise has left the factory or warehouse, or the Purchaser has been notified of our readiness for shipment. Subsequent changes of the contract are sufficient grounds for a reasonable extension of the delivery deadlines.

- If the performance of a contract is comprised of multiple deliveries, the fact that one delivery was either suspended, defective or delayed does not affect the remaining deliveries under the contract.
- 6. Default in payment, application for the commencement of insolvency proceedings, submitting a declaration of financial status under § 807 ZPO, temporary cash flow problems, or our knowledge of facts indicating a substantial deterioration of the financial circumstances of the Purchaser shall give us the right, at our sole discretion, to immediately discontinue deliveries, or performance under ongoing contracts. Furthermore, all receivables not yet due shall become payable immediately.

### IV. Shipping, Transfer of Risk

- We have the right, at our sole discretion, to select the packaging, shipping route and method of transportation unless otherwise agreed upon between the Parties.
- 2. The risk of accidental loss and accidental deterioration of the merchandise shall pass to the Purchaser at the time of delivery, and, in case of mail order purchase, upon delivery of the merchandise to the carrier, or the person or agency named by the Purchaser to carry out the shipment, even if acceptance by the Purchaser is delayed.
- Merchandise from call orders must be accepted by the Purchaser within three (3) months after issuance of the order confirmation, unless otherwise agreed.
- We only take out insurance coverage for breakage and transportation risks upon special request, and the costs thereof will be charged to the Purchaser.
- Customs duties and other expenses, including any expenses incurred to obtain the necessary documents for import into the country of destination, are payable by the Purchaser.

### V. Payments and Payment Terms

- Invoices are payable:
  - within 14 days from invoice date with 2 % discount on the final invoice amount;
  - within 30 days from invoice date without discount.
- 2. In order to qualify for a discount, all previous payments must have been made on time, either in cash or by bank deposit. The drawing of a bill of exchange does not qualify for a discount on the invoice amount. In case of cash-free payment transactions, in particular if payment is made by check, the date on which the funds are credited to our account shall be determinative. A cash discount will not be given in cases of payment or credit entry with limiting conditions or any other restrictions. The Purchaser assumes the risk of method of payment. Invoices for tools are payable immediately without cash discount.
- 3. Bills of exchange and checks may be accepted but will only be credited to the account upon receipt of payment in full. Corresponding credit entries are made only under the limiting condition of correct receipt of the complete amount due. We reserve the right to take in external or own acceptances. Costs and discount expenses are payable by the Purchaser. We assume no responsibility for submission and protest. Protest imposed against the Purchaser's own bills of exchange or non-immediate repayment of protested external bills of exchange gives us the right to return all bills in circulation. At the same time we have the right to make immediately due and payable those accounts receivable from the Purchaser which are not yet due. Post-dated checks are not accepted.
- 4. In case of missed payment dates, interest on defaulted payment of 9 % above the discount rate of the German Central Bank according to § 247 BGB shall be payable, as well as default damages in the amount of €40.00 according to § 288 Sec. 5 BGB. We reserve the right to assert additional damages and claims caused by delayed performance.

- 5. Advance and partial payments are not subject to interest.
- 6. The Purchaser is only entitled to offset or withhold payment in the event that its counterclaim is undisputed or has been determined to be legally binding. The Purchaser may execute a right of retention only if his counterclaim is based on the same contractual relationship.
- Customer and invoice numbers must be stated by the Purchaser when paying invoices. Delays or incorrect bookings resulting from failure to do so are payable by the Purchaser.

### VI. Retention of Ownership, Factoring

- Delivered merchandise remains our property until payment of all claims has been received. The Purchaser has the right to resell the proviso goods within the scope of proper and orderly course of business; however, a pledge or transfer by way of security is not permissible. The Purchaser is required to ensure our rights in the case of resale of proviso goods on credit.
- 2. The Purchaser agrees to transfer at this time its accounts receivables which are based on the resale of the merchandise and which are subject to reservation up to the amount of the invoice. We hereby agree to accept this transfer. Regardless of the assignment, the Purchaser retains the right to collect payment under the condition that it fulfills its responsibilities to us according to the underlying contractual relationship and does not fall into financial decline. Otherwise, the Purchaser must provide the information about the assignment necessary for collection upon our demand and notify its debtors of the assignment. In this case, we reserve the right to collect the accounts receivable ourselves.
- 3. Any potential finishing or processing of the merchandise sold subject to reservation shall always be considered to be made on our behalf and on our account, without, however, any obligations resulting for us therefrom. In case of processing of proviso goods with other goods, which are not our property, we shall become co-owner of that portion of the resulting product up to the corresponding value of the proviso goods in relation to the other processed goods. Insofar as reference is made to the value of the proviso goods, such value is based on the amount of our own invoice.
- 4. In the event that the Purchaser acquires sole ownership of the new product according to § 947 Sec. 2 BGB, it is agreed that the Purchaser grants us proportional co-ownership in the value of the processed, attached, or mixed proviso goods, and that it protects these rights free of charge to us.
- 5. In the event that the proviso goods are being resold, whether in combination with other goods, and regardless whether they are being processed, attached, or mixed, the assignment agreed to above shall be effective only to the extent of the value of the proviso goods that were resold together with the additional goods. We agree to release on demand the securities due to us and, as provided above, when the value exceeds secured payments by 20 %.
- 6. The Purchaser must immediately notify us and provide the material necessary for an intervention in the event of compulsory execution by third parties against the proviso goods, or against the claims which were assigned in advance. Intervention costs resulting therefrom are payable by the Purchaser.
- The Purchaser has to adequately insure the merchandise which is sold subject to reservation against fire and burglary and has to provide proof thereof on demand.

### VII. Warranty and Claim Periods

- 1. The warranty period is 24 months from dispatch of the merchandise.
- We shall first try to remedy a defect or make a substitute delivery, at our discretion. In the event of failure to remedy defects or to make substitute delivery, the Purchaser may

- demand rescission of the contract or reduction of the invoiced amount. However, in the event of minor contract violations, in particular if there are only minor defects, the Purchaser shall not have the right of cancellation.
- 3. The Purchaser must promptly notify us in writing of any obvious defects, but in no event later than seven (7) days after receipt of the goods, and must refrain from any subsequent processing of the protested goods. Otherwise, warranty is excluded. Timely dispatch of the notice shall be sufficient in order to meet the warranty deadline. The full burden of proof for all claim prerequisites rests with the Purchaser, in particular for the defect itself, for the date the defect was noticed, and for the timeliness of the notice about the defect.
- 4. Defects which could not be ascertained within this time span despite careful inspection are to be reported to us in writing immediately upon their discovery. In the event that the Purchaser decides to withdraw from the contract based on a legal deficiency or a physical defect after a subsequent fulfillment has failed, it shall not have the right to any subsequent or additional claims for compensation for the defective merchandise.
- 5. In the event a subsequent fulfillment has failed and the Purchaser decides to accept compensation for the damage, the merchandise will remain with the Purchaser if this can reasonably be expected. Compensation is limited to the difference between the purchase price and the value of the defective product. This does not apply if the contract violation was based on fraud.
- Goods which have been replaced by us become our property and are to be returned to us for refund.
- Purchaser does not have the right to make claims for damages which are the fault of Purchaser and which are caused by:
  - improper handling or excessive use of the purchased item; or
  - altering the purchased item in an unapproved manner; or
  - not following the assembly instructions or operating manual: or
  - not following the complaint and delivery responsibility according to para. 3 and 4 above; or
  - $\boldsymbol{\cdot}$  continued usage of the purchased item after ascertaining the defect.
- 8. Normal wear and tear is excepted from warranty.

### VIII. Liability

- 1. In case of only slightly negligent violations of the obligations, our liability will be limited to the customary and average amount for foreseeable and immediate damages arising under this contract, and which are typical for the merchandise in question. This also applies to slightly negligent violations of the duties of our legal representatives or employees. We are not liable for slightly negligent violations of nonessential contract obligations.
- The liability by virtue of warranted properties as well as due to product liability remains unaffected; the same applies to events of bodily harm or health impairment attributable to us, or in the event of loss of life by the Purchaser.
- 3. Compensation claims by the Purchaser based on a defect shall expire after one (1) year from the delivery of the merchandise to the Purchaser. This does not apply in cases of gross negligence as well as in cases of bodily harm or health impairment attributable to us, or in the event of loss of life of the Purchaser.

### IX. Returns

Generally, properly ordered and delivered goods are not returnable, except as otherwise agreed with us. In addition, the following conditions apply:

- The products must have been acquired directly from us or from one of our warehouses.
- 2. The goods must be in perfect and unaltered condition

- 3. Generally, returns are only accepted as long as the products are still part of our delivery program.
- Return shipment must be "free house" to our Ergersheim facility or to the appropriate warehouse, together with the accompanying delivery note date and number. Value reduction for returns:
  - $\boldsymbol{\cdot}$  within in the first year after delivery date ./. 10 % of the contract price:
  - $\boldsymbol{\cdot}$  within the second year after delivery date ./. 25 % of the contract price;
  - $\cdot$  between the 3rd & the 5th years after delivery date ./. 50 % of the contract price;
  - · merchandise over five years old: no returns accepted

Upon receipt of the returned articles, we shall perform a technical inspection, and, if applicable, a credit shall be given, subject to possible reduction in value. The remaining value shall be reduced by any freight costs for the initial shipping incurred by us.

### X. Industrial Property Rights

- For custom-made articles, which the Purchaser has ordered from us, the Purchaser has the obligation to ensure that they are not infringing upon the property rights of any third parties, and shall indemnify and hold us harmless against any possible claims of third parties therefor. Purchaser shall reimburse us for any damages resulting from a violation of said obligations.
- Our designs and design proposals are to be kept confidential and may not be passed on to third parties.
- All drawings, construction plans, and samples, which the Purchaser has received, shall remain our intellectual property.

### XI. Export Control

- 1. The Purchaser shall comply with the applicable provisions of national and international (re-) export control laws when passing on the goods (hardware and/or software and/or technology and associated documentation, irrespective of the manner in which they are made available), or the work and services provided by us (including technical support of any kind) to third parties in Germany and abroad. In any event, the Purchaser shall observe the (re-) export control regulations of the Federal Republic of Germany, the European Union, and the United States of America.
- 2. To the extent necessary for export control checks, the Purchaser shall, upon request, immediately provide us with all information about the final recipient, final destination and intended use of the goods delivered by us or the work and services provided by us as well as any applicable export control restrictions.
- 3. Purchaser shall indemnify and hold us harmless from and against any claim, proceeding, action, fine, loss, cost, and damages arising out of or relating to, any noncompliance with export control regulations by Purchaser, and Purchaser shall compensate us for all losses and expenses resulting therefrom, unless such noncompliance was not caused by any fault of the Purchaser.

### XII.Place of Fulfillment and Jurisdiction, Additional Provisions

- 1. In general, our product description sets forth the condition and quality of the goods. Public statements, sales talks, or advertisements in deviation thereof do not represent a contractual description of the quality or condition of the goods. Samples and specimens are intended as approximate illustrative articles for quality, measurements and color only, and no legal claims may be inferred therefrom. Technical changes as well as alterations in shape, color, and/or weight are possible within the expected scope.
- 2. In the event that the Purchaser receives a deficient assembly instruction, we shall only be obligated to provide

- the correct assembly instruction, and only if and to the extent that the faulty assembly instruction prevents proper assembly.
- The Purchaser does not receive warranties in the legal sense from us; warranties of the manufacturers will remain unaffected therefrom.
- Place of fulfillment for our deliveries ex works is the delivery factory, for delivery ex storage the warehouse.
   Place of fulfillment for all payments is Ergersheim/ Bavaria, Germany.
- The exclusive place of jurisdiction for all litigation resulting from this contract is Nuremberg/Bavaria, Germany. This also applies to litigation based on a cheque or bill of exchange.
- The Law of the Federal Republic of Germany governs these provisions. The application of the United Nations Convention on Contracts for the International Sale of Goods of April 11, 1980 shall be excluded.
- The special terms of our products published with the appropriate price lists apply as well.
- 8. The Purchaser is responsible for examining the suitability of the goods for their intended use.

The protection of your privacy is important to all of us at MEKRA Lang Group. For further information about the processing of your personal data, please follow the link https://www.mekra.de/de/impressum/datenschutz-im-unternehmen.

## MEKRA Lang - passion for excellence.

### Headquarters

MEKRA Lang GmbH & Co. KG Buchheimer Str. 4 D-91465 Ergersheim

www.mekra.de

Contents are subject to change

